
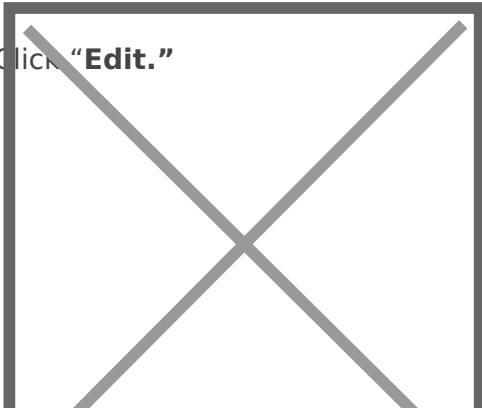


How to Rename a Google Classroom


1. After accepting the class, from the Google Classroom homepage, click the **3 dots** next to the course title.



2. Click **"Edit."**



3. Under **"class name,"** type a new name. Click **"Save"** on the bottom right when done.



Revision #1

Created 12 August 2024 12:19:17 by Matthew Goldflam

Updated 12 August 2024 12:23:06 by Matthew Goldflam